

Tip of the iceberg

Tip of the iceberg is a rotating game which challenges children to move a ball through a maze by rotating the play wheel, requiring good hand eye coordination. On route, players must avoid the holes in the ice in order to reach the flag!

Wall plate is required for wall mount

Graphic colours Pantone no.







Play wheel | Tip of the Iceberg

Article no.	Frame colour	Colour code	Size HxWxD	Mounting	Age		
PP00707	White	RAL 9003	60x60x30,3cm	wallmount	6 - 14 years	11,6 KG	Birch Plywood, MDF, RVS, POM, Acrylic



All our products are inspected, tested SGS and certified by SGS and TÜV.



European standard EN 71 specifies safety requirements for toys. Compliance with the standard is legally required for all toys sold in the European Union.



All our products only use FSC certified wood, so eco- and environment friendly!



Our products are comornium....
health, safety and environmental
protection standards for products
(A within the FI).

IKC | HQ EUROPE Dronten | The Netherlands +31 (0)321 38 77 30 sales@ikcplay.com www.ikcplay.com

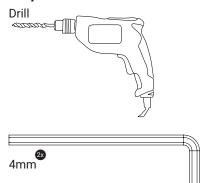
IKC | HQ ASIA Shanghai | China +86 (0) 21 6506 1232 sales.cn@ikcplay.com www.ikcplay.com.cn

Play wheel

PW




Required tools




Fence mounted

FP



Play system Mounted

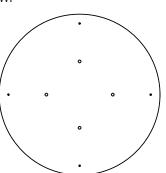
PP



Play system of choice

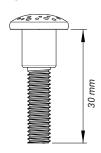
Wallplate for wall mount

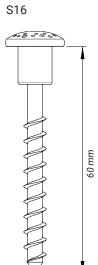
WF



Screws

S7

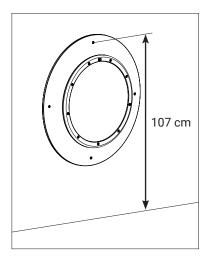






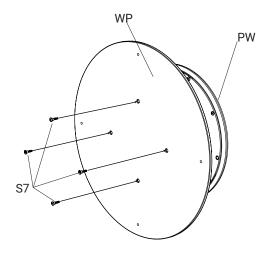
Play wheel with wall plate

The top screw of the wall plate should be placed 107cm from the ground. This is for optimum play comfort.

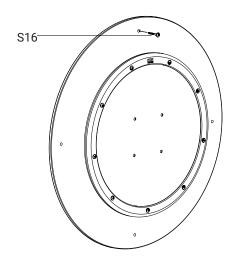




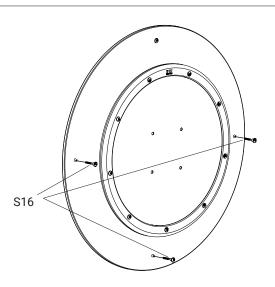
1. Mount play wheel to wall plate



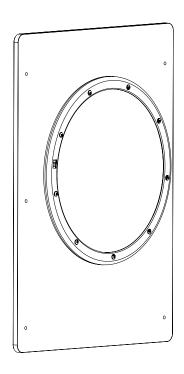
2. Mount the play wheel and wall plate to wall on the top screw

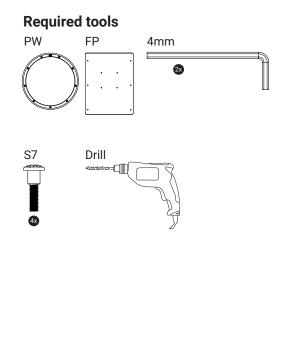


3. Mount the play wheel and wall plate to wall with the rest of the screws

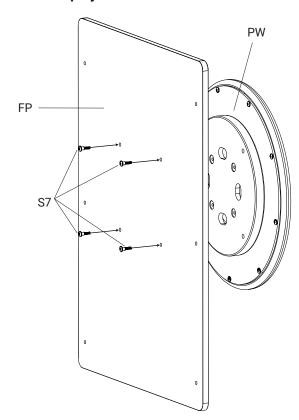


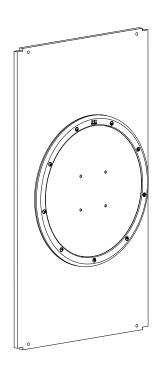
2. MOUNT TO FENCE

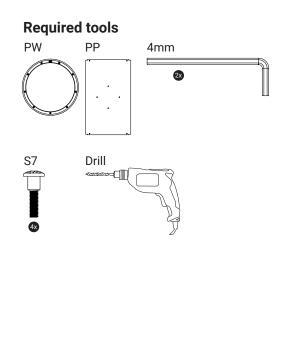




1. Mount play wheel to fence







1. Mount play wheel to play system

